

Regd. Office:
SEZ Unit: Crystal IT Park,

STP-I, 2nd Floor, Ring Road,

Indore - 452 001 (M.P.) India T: +91 731 7162000 PUNE:

Unit 101-C, Level 1, Delta -1, Giga Space IT Park, Viman Nagar, Pune - 411014 (M.H.), India T: +91 20 67211838

info@infobeans.com

To, Date: 28<sup>th</sup> October, 2024

The Listing and Compliance Department, National Stock Exchange of India Limited Exchange Plaza, 5<sup>th</sup> Floor, Plot No. C/1, G block, Bandra Kurla Complex, Bandra East, Mumbai – 400051 Script Code: SM – INFOBEAN The Manager,
Listing Dept.
BSE Limited
Phiroze Jeejeebhoy Towers,
Dalal Street,
Mumbai-400001
MH-IN

SYMBOL: INFOBEAN Scrip Code: 543644

#### **Subject: Investor Presentation**

Dear Sir/Madam,

With reference to above stated subject please find enclosed herewith InfoBeans Technologies Limited (CIN L72200MP2011PLC025622) Investor Presentation on Financial Results for the Quarter ended on 30<sup>th</sup> Sep, 2024

This is for your information and records.

For InfoBeans Technologies Ltd

Surbhi Jain

**Company Secretary and Compliance Officer** 

CIN: L72200MP2011PLC025622



### **About InfoBeans**

InfoBeans, founded in 2000 and now **1500+** strong, is a global Digital Transformation and Product Engineering organization.

We strive to deliver exceptional and meaningful value to our clients using best software technologies while solving their complex business problems.

Creating WOW! is not just a tagline for us, it's our religion!

USA Silicon Valley, and New York

**Europe** Frankfurt **Middle East** Dubai

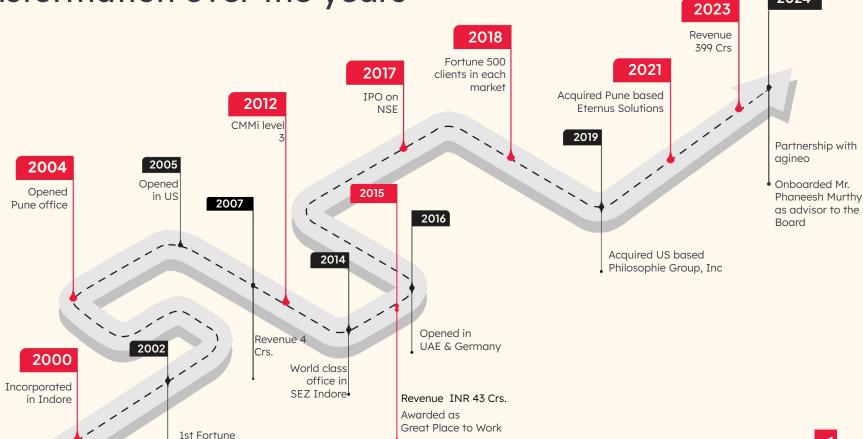
India

Indore, Pune, Chennai, Vadodara, Bengaluru



### Transformation over the years

500 client





2024

### InfoBeans at a glance

clients

**Overview** 

**29**Large enterprise

90% Repeat

business

Successful acquisitions

269

Members with more than 5 years with us

2

Listed on NSE and BSE

**Financials** 

H1 2024-25

₹ 202 Cr

Revenue

₹ 42 Cr

FBITDA

₹ 20 Cr

PAT

₹ 231 Cr

Cash & equivalent includes 75 Cr AR

26%

Revenue CAGR in last 5 years

Partnerships and awards





Summit



















### InfoBeans Global Service offerings



Enterprise software engineering for web, mobile & cloud

App modernization & sustenance

CRM and packaged implementation, backend integration and migration



User experience and interaction design

Rapid prototyping & experiment driven design

Front-end development



AI enabled Solutions

Deliver solutions using tools like Gemini, Generative AI, GitHub Copilot, TensorFlow, PyTorch, etc.



Salesforce consulting & implementation - marketing, sales, service, CPQ, CLM & QTC solutions

ServiceNow consulting, implementation and sustenance - ITSM, ITOM, ITBM, HRSD, custom apps



Robotic process automation

CICD (test & build/release automation)

DevOps, independent quality assurance



# Key Updates

### Key business updates

#### **Financials**

Revenue grows to INR 102Cr (8% YoY and 3% QoQ)

EBITDA margins jumped from 19% in Q1 to 23% in Q2.

#### **New clients**

Onboarded four clients

One Fortune 500

enterprise

company Two US-based large enterprises One India-based large

### M&A pipeline

One ServiceNow focused and one Salesforce focused assets in the pipeline

### Events & applauds

Recognised as Asia's Best Employer Brand for the 8th time in a row

Recognized among the Top 100 Best Companies for Women to Work for in India

#### **ESG & CSR**

Foundation:

73 new placements done

Women Empowerment: 25 out of 60 women enrolled in Shakti empowerment program, advanced to the next level



# Team

### **Board of Directors**



Siddharth Sethi
Co-founder



Mitesh Bohra
Co-founder



Avinash Sethi
Co-founder



Shilpa Saboo Independent Director



Sumer Bahadur Singh
Independent Director



Mayuri Mukherjee Independent Director



### **Highly Experienced Core Team**

E

**Emerson Taymor** 

SVP, Sales & Marketing Design & Innovation Practice

- 15 years in Design & Sales
- 5 years with InfoBeans



**Amit Makhija** 

SVP, Digital Transformation

- 25 years in Software Dev & Management
- 17 years with InfoBeans



Rajagopalan Kannan

SVP, Transformation and Technology Excellence

- 24 years in Engineering
- 21 years with InfoBeans



**Denise Cheung** 

SVP, Design & Innovation

- 25 years in Design & Innovation Services
- 2 years with InfoBeans



### **Highly Experienced Core Team**



**Manish Malpani** 

VP, Operations

- 19 years in Project Management
- 14 years with InfoBeans



Ram Lakshmi

VP Client Success (USA)

- 29 years in Software Sales
- 14 years with InfoBeans



Darshana Jain

VP, Technology

- 18 years of experience
- 2 years with InfoBeans



Kanupriya Manchanda

**VP** People

- 20 years in People & Development
- 16 years with InfoBeans



### **Highly Experienced Core Team**



**Arpit Jain** 

**VP** Design

- 18 years in Software Design & Engineering
- 18 years with InfoBeans



**Tarulata Champawat** 

VP, Sales & Marketing (USA)

- 24 years in Engineering & Sales
- 19 years with InfoBeans



Geetanjali Punjabi

VP, Sales (UAE)

- 22 years in Sales Operations
- 8 years with InfoBeans



Chaitanya Pandya

VP, Delivery Salesforce Practice

- 10 years experience in working on Salesforce solutions
  - 2 years with InfoBeans



## Clients

#### Meet some of our clients



172 year old brand, legal content publisher in all the states of US

#### **Under NDA**

A Fortune 200, among world's largest logistics companies

#### **Under NDA**

A Fortune 500, German multinational technology conglomerate



Only Company in the world offering tech solutions for life sciences healthcare compliance



A Fortune 500, multinational banking financial services institution based out of Japan

#### **Under NDA**

One of the world's largest wireless communications organizations

### CoAdvantage°

Full range of SaaS based integrated Human Resources solutions

#### **Under NDA**

A Fortune 500, cloud data services and data storage company

#### **Under NDA**

A pharmaceutical and technology company HQ in Germany, with about 60,000+ employees and a presence in 66 countries

Our large enterprise clients typically stay partnered with us for over 9 years on average. Moreover, 90% of our clients choose to renew our services each year. This demonstrates the quality of our offerings and the trust we build with our clients.

# Financial Update

### Snapshot: Jul-Sep 24

(₹ in crores)

	Sep 2024	Sep 2023	YoY Change	Jun 2024	QoQ Change
Revenue	₹ 102	₹ 95	8%	₹ 100	2%
EBITDA	₹ 23	₹ 15	52%	₹ 19	25%
PAT	₹ 13	₹ 4	201%	₹8	63%

In USD terms, revenue grew 7% YoY



### Audited Consolidated Profit & Loss as on 30th Sep, 2024

(in ₹ Crore) G	uarter Ended
----------------	--------------

Particulars	Sep 2024	Sep 2023	Jun 2024
Revenue from operations	98	91	97
Other income	4	4	3
Total Revenue	102	95	100
Less: Total Expenditure (excl Dep and Interest cost)	79	80	81
EBITDA	23	15	19
EBITDA Margin	23%	16%	19%
Less: D&A, Finance cost and Tax	10	11	11
PAT	13	4	8
PAT Margin	12%	4%	8%

#### Revenue

Demand improved over the year

#### **EBITDA & PAT**

Better resource utilization and cost improvements contributed to increase in margins



### Snapshot: H1 Apr-Sep 24

(₹ in crores)

	(		
	Sep 2024	Sep 2023	YoY Change
Revenue	₹ 202	₹ 190	7%
EBITDA	₹ 42	₹ 30	39%
PAT	₹ 20	₹8	166%

In USD terms, revenue grew 4% YoY



### Audited Consolidated Profit & Loss as on 30th Sep, 2024

(in ₹ Crore)	Half Year I	Ended	Year ended		
Particulars	Sep 2024	Sep 2023	Mar 2024		
Revenue from operations	195	183	369	Revenue	
Other income	7	7	15	Demand showed significant improvement over the period	
Total Revenue	202	190	384		
Less: Total Expenditure (excl Dep and Interest cost)	160	160	317	EBITDA & PAT	
EBITDA	42	30	67	EBITDA improved by 500 basis points and PAT improved by 600	
EBITDA Margin	21%	16%	17%	basis points as compared to Sep 2023	
Less: D&A, Finance cost and Tax	22	22	45		
PAT	20	8	22	Investment focus	
PAT Margin	10%	4%	6%	We continue to invest in sales and AI-enabled technologies	

### Audited Consolidated Balance Sheet as on 30th Sep, 2024

(in ₹ Crore)	Period Ended	
Particulars	Sep 2024	Mar 2024
<u>Assets</u>		
Non current	167	189
Current Assets	240	216
Total Assets	407	405
Equities & Liabilities		
Total Equity	315	296
Non Current Liabilities	51	53
Current Liabilities	41	56
Total Equity & Liabilities	407	405

#### **Assets**

The amortization of intangibles led to a decrease in non-current assets

An increase in investments and cash equivalents led to a rise in current assets

### **Equity and Liabilities**

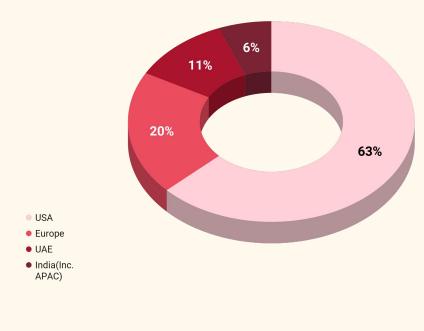
Accumulated profits contributed to an increase in total equity

The decrease in current liabilities is due to the elimination of deferred consideration payments for acquisitions



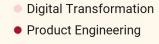
### Revenue breakup

### By geography



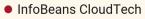
\*Based on client HQ

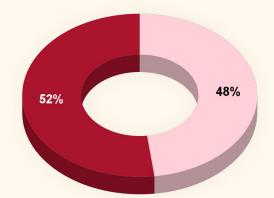
### By segment

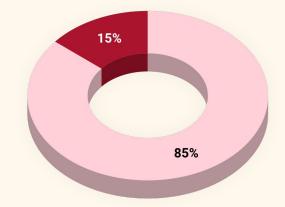














# On the ground

# Asia's Best Employer Brand Award

11/1

3





### Celebrating our 3rd triumph!

# We're in India's Top 100 Best Companies for Women







Roundtable by ServiceNow in Mumbai



# A business should benefit humans







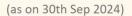
### 'एक पेड़ माँ के नाम'

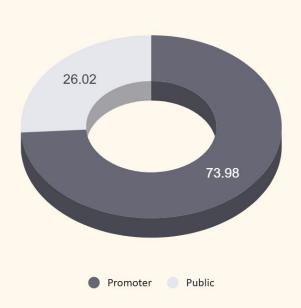
Participation in the tree plantation drive, 'एक पेड़ माँ के नाम,' where an astounding 11 lakh saplings were planted, setting a remarkable Guinness World Record within 24 hours in Indore.



## Market Data

### Market data





Price data as of 30th Sep,	2024
Face Value	10.00
Equity Shares Outstanding (Lakhs)	243.68
Trailing 12 months EPS (₹)	14.47
Market Price (₹)	425.10
Market Cap (₹ Crs)	1035.92
Trailing PE	29.37





### Thank You!

#### **Mridul Maheshwari**

Corporate Development & IR investor.relations@infobeans.com